

oob Hamo.		
Type:		
Part #:		
Notes:		

ECIT4 LED Series

Wide Body Vapor Tight Unit

STANDARD







This fully weatherproof T5 or T8 unit is designed for use in areas of wet location. Designed to withstand direct contact with rain this unit is corrosion resistant and waterproof. This unit is ideal in areas such as car washes, store fronts, parking garages, kitchens, and chemical plants. Vapor Tite unit is capable of being hosed down for easy cleanin

CONSTRUCTION

Exterior housing is designed for single piece injection molded fiberglass/plastic combination blend. Neoprene gasket and stainless steel pressure locks ensure waterproof seal. Interior gear tray is heavy gauge die formed steel which hinges to allow electrical raceway access while remaining attached to luminaire housing during installation and maintenance.

ELECTRICAL

All units are furnished with UL Listed Class P thermally protected ballast. Other voltages are available upon request. Fixtures meet requirements for UL Luminare Standard # 1598. All units comply with National Energy Standard. All units are UL certified damp and wet location

MOUNTING

Vapor Tite Unit available with an stainless steel external hanging bracket. VT Series is watertight and must be drilled and sealed for each surface mounting or chain hanging application.



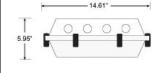
WARRANTY LISTINGS


5-year warranty of all electronics and housing.

Job Name

· UL Certified for damp and wet location

DIMENSIONS






F	ixture	Length	
T8	T5	T5HO	Length
F32T8	F28T5	F54T5HO	50"

	20									
RC	80%		70%			50%				
RW	70	50	30	10	70	50	30	10	50	30
0	109	109	109	109	107	107	107	107	101	101
1	98	93	89	84	95	91	86	83	86	83
2	89	80	73	67	86	78	72	66	74	69
3	81	70	62	56	78	68	61	55	65	59
4	74	62	53	47	71	60	52	46	57	51
5	67	54	45	39	65	53	45	38	50	43
6	61	48	39	33	59	47	39	33	45	38
7	56	43	35	29	54	42	34	28	40	33
8	52	39	30	25	50	38	30	24	36	29
9	48	35	27	21	46	34	25	21	32	25
10	44	31	24	19	43	31	23	18	30	23

ORDERING GUIDE



*0-10v low voltage dimming standard per fixture

*Higher and custom lumen packages available upon request

Lumens

2FT	<u>4FT</u>				
3166 (17W)	3220 (17W)				
4350 (24W)	4480 (24W)				
5470 (31W)	5705 (30W)				
6452 (39W)	6910 (37W)				
	9660 (51W)				
	13440 (72W)				
	17280 (96W)				
	20730 (111W)				
	25920 (144W)				
	35391 (210W)				

Color 3K

3K 35K 4K 5K Max weight = 20Lbs / 48"

Options

EMB= emergency ballast
REFS = Silver Reflector
OCC-E = External Occupancy
Sensor OCC-I = Internal Occupancy
Sensor BILEVEL= Bi-level system
SS= Stainless Steel Latch
POLY= Polycarb lens
FR = Frosted lens over LED boards

Specifications Subject To Change Without Notice

Office: 215-512-7000 • www.EnvoyLighting.com

Fax: 267-288-5604