

Job Name:	
Туре:	
Part #:	
Notes:	

EBOWFLQ

AmberLED Round Flat Bollards









The LEPG AmberLED Round Flat Top Bollards are available with cone reflector or louvers with 270° glare shield, and are certified by the Florida Fish & Wildlife Conservation Commission (FWC) for wildlife applications that are directly visible from the shore requiring monochromatic AMBER light. LEDs operate between 585 and 595 nm, greater than 560nm required by FWC. Typical applications include retail centers, hotels, residential, parks, schools and universities, office buildings and medical facilities.

Specifications and Features:

Housing:

Extruded Aluminum Housing with Flush Mounting Base & Vandal-Resistant Screws, Flat Top, Internal Ballast Tray for Easy Maintenance. Includes 270° Shield Required to Maintain FWC Certification. Bollards Can Be Cut to Custom Lengths Upon Request.

Listing & Ratings:

CSA: Listed for Wet Locations, ANSI/UL 1598, 8750 IP65 Sealed LED Compartment.

Finish:

Textured Architectural Bronze or Black Powdercoat Finish Over a Chromate Conversion Coating. Custom Colors Available Upon Request.

Specially Designed Aluminum Cone Reflector or Internal Louvers

Clear Polycarbonate Vandal-Resistant Lens

Mounting Options:

Mounting Kit with 8" Anchor Bolts, Included.

AmberLED:

Aluminum Boards

Wattage:

Array: 14.5w, System: 17w; (70w HID Equivalent)

Driver:

Electronic Driver, 120-277V, 50/60Hz; Less Than 20% THD and PF>0.90. Standard Internal Surge Protection 2kV. 0-10V Dimming Standard for a Dimming Range of 100% to 10%; Dimming Source Current is 150 Microamps.

Wattage

Warranty:

5-Year Warranty for -40°C to +40°C Environment.

Ordering Information:

Model

Model	Optics	Wattage
EBOWFRLQ=Round Flat Top Bollard with LED Cone Reflector and 270° Shield	F =Wide Beam Spread	1X15 =15w

Optics

FBOWFLQ=Round Flat Top Bollard with Louvers and 270° Shield

Driver U=120-277\/

Driver

CCT AM=Amber

ССТ

Z=Bronze B=Black C=Custom

Color

Color

(Consult Factory)

Louvers

EBOWFLQ

(Leave Blank)= 42" Standard Height **36**=36" Height **30**=30" Height

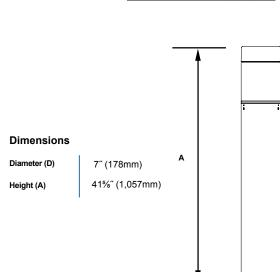
Height

Height

Options SF=Single Fuse

Options

DF=Double Fuse SP=Surge Protection GF1=GFCI Outlet, 15A, 120V BU=Battery Backup,

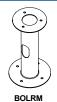




Job Name:		
Type:		
Part #:		
Notes:		

Accessories & Replacement Parts:







BREBASE²

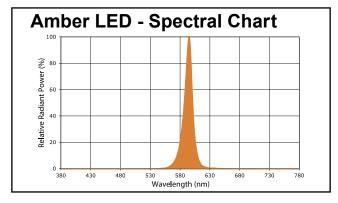




BORBASE BOADP1

Mounting Accessories Replacement Parts (Order Separately, Field Installed) (Order Separately, Field Installed) **BOLAN4** Mounting Kit, Includes Bracket & Three (3) 4" Anchor Bolts BORBASE* Die Cast Base Plate with Powdercoat Finish Over a Chromate Conversion Coating BOLAN8 Mounting Kit, Includes Bracket & Three BOADP1 (3) 8" Anchor Bolts Adapter Plate with Gaskets for Outlet Boxes. Fits LEPG Round BOLAN12 Mounting Kit, Includes Bracket & Three Bollards. Die Cast with Bronze (3) 12" Anchor Bolts Powdercoat Finish. BOLAN15 Mounting Kit, Includes Bracket & Three (3) 15" Anchor Bolts *Specify Color: Z=Bronze, B=Black For Replacement Battery Backup, see the LEPG LED Battery Backup Specification Sheet. **BOLRM** Root Mount Kit BREBASE* Bollard Retrofit Base Kit Adapts New Bollards to Most Existing Bolt Patterns Fits all LEPG Bollards. Die Cast with Powdercoat Finish Hardware Included. 111/2" Dia. x 11/2" H *Specify Color: Z=Bronze, B=Black, C=Custom (Consult Factory)

Photometric Data



Projected Lumen Maintenance

Data shown for Amber LEDs			Compare to MH			
TM-21-11	Input Watts	Initial	25,000 Hrs	50,000 Hrs	100,000 Hrs	Calculated L70@ 25°C
L70 Lumen Maintenance @ 25°C / 77°F	17	1.00	0.95	0.90	0.80	147,000
TM-21-11	Input Watts	Initial	25,000 Hrs	50,000 Hrs	100,000 Hrs	Calculated L70@ 50°C
L70 Lumen Maintenance @ 50°C / 122°F	17	1.00	0.89	0.78	0.55	67,000
TM-21-11	Input Watts	Initial	25,000 Hrs	50,000 Hrs	100,000 Hrs	Calculated L80@ 40°C
L80 Lumen Maintenance @ 40°C / 104°F	17	1.00	0.92	0.85	0.70	66,000

NOTES:

07.2019

Office: 215-512-7000 • Fax: 267-288-5604

www.EnvoyLighting.com

^{*}Shown Mounted

^{1.} Projected per IESNA TM-21-11. Data references the extrapolated performance projections for the 116mA base model in a 25°C ambient, based on 10,000 hours of LED testing per IESNA LM-80-08.

^{2.} Compare to MH box indicates suggested Light Loss Factor (LLF) to be used when comparing to Metal Halide (MH) systems.